

December 24, 2024

Intraday						
Action	Scrip	Scrip		Target 2	Stoploss	Time frame
Buy DABIND Dec Fut at 507.55-510.55	Dabur India	Limited	516.3	527.1	502	Intraday
Sell EXIIND Dec Fut at 416.45-417.45	Exide Industrie	es Limited	412.0	404.5	422	Intraday
					<u>Daily</u>	<u>view</u>
Weekly						
Weekly	Scrip	Target	Stoploss	Time frame	e S	tatus
	Scrip IPCA Laboratories	Target 1670.0	Stoploss 1559.9	Time frame Weekly		tatus Open

Weekly view

Other Product o	fferings
Derivatives St	rategy
Underlying	Action
IPCA Lab	Buy
Duration : 1-2 mon	ths
Click here to see open	n calls
Quant (Derivativ	ves) Pick
Underlying	Action
Duration : 1-3 mon	ths

Click here to see open calls

For Instant stock ideas: SUBSCRIBE to mobile notification on ICICIdirect Mobile app...

Research Analysts

Jay Thakkar jay.thakkar@icicisecurities.com

Dipesh Dedhia

dipesh.dedhia@icicisecurities.com

Raj Deepak Singh rajdeepak.singh@icicisecurities.com

Siddhesh Jain siddhesh.jain@icicisecurities.com

Intraday Outlook: Buy Bank Nifty in the range of 51200-52250



Nifty				
	Close	Pvs Close	% Change	
Spot	23753.45	23587.50	0.70%	
Future	23769.75	23625.65	0.61%	
Basis	16	38	-	
OI (Lakhs)	143.16	146.16	-2.05%	
PCR	0.84	0.80	-	

Bank Nifty				
	Close	Pvs Close	% Change	
Spot	51317.60	50759.20	1.10%	
Future	51303.15	50769.95	1.05%	
Basis	-14	11	-	
OI (Lakhs)	30.75	32.66	-5.84%	

Pivot Level					
	Nifty Future	Bank Nifty Future			
S2	23534	50868			
S1	23644	51093			
Pivot	23757	51255			
R1	23866	51480			
R2	23979	51642			

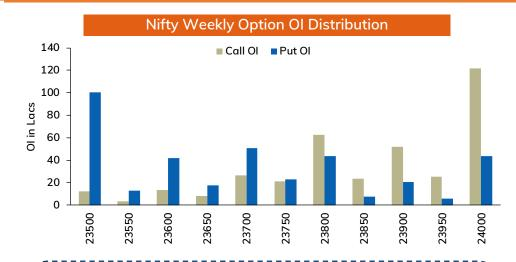
- The Nifty witnessed recovery led by buying seen in heavyweight stocks like Reliance, HDFC Bank along with others. For the day, we expect Nifty to consolidate around current levels. On the higher side, 23900-24000 is likely to act as major resistance area while 24500 is expected to act as support.
- Sell Nifty 24250 Call option (Jan 02 expiry) in the range of | 42-45; Target: | 15 Stop loss: | 61
- The Bank Nifty too witnessed recovery and reclaimed 51000 levels. Except Kotak Bank all the other 11 constituents closed in green. For today's monthly expiry, Bank Nifty is expected to hold 51000 levels. On the higher side, recovery may extend towards 51750 levels.
- Buy Bank Nifty future in the range of 51200-51250 Target: 51500-51600 ; Stop loss: 51150
- FIIs sold ₹ 169 crore in the cash segment while DIIs bought ₹ 2228 in the last session. In the derivatives segment, FIIs have sold index futures worth ₹644 crores while in index options they sold ₹ 28449 crore. In stock futures segment, they bought ₹ 6546 crore.
- Stocks in Ban: Bandhan Bank, Granules, Hindustan Copper, Manappuram, **RBL Bank.**

Note: Index calls may be changed, if view differs during market hours and positional recommendations given in Derivatives Strategy should not be linked to intraday index/stock calls, Source: NSE, Seediff, Bloomberg ICICI Direct Research

December 24, 2024

Nifty 24000 Call holds noteworthy Ol...





- In Nifty, 24000 Call strike holds noteworthy OI of ~121 lakhs shares.
- On the Put side, 23500 strike holds sizeable OI of ~ 100 lakhs shares.

Long Buildup			Sho	rt Buildup	
Name	Price (%)	OI(%)	Name	Price (%)	OI(%)
IGL	1.06%	16.71%	JSWENERGY	-1.59%	22.409
JKCEMENT	1.15%	10.37%	APLAPOLLO	-1.11%	19.799
LODHA	2.65%	10.20%	CYIENT	-1.71%	11.689
COROMANDEL	1.12%	9.48%	M&MFIN	-0.41%	10.069
LUPIN	0.52%	9.27%	OIL	-0.28%	9.23%

In Bank Nifty, 51500 Call strike holds noteworthy Ol of ~29 lakhs shares.

51300

51400

51500

51600

51700

51800

51200

 On the Put side, 51000 strike holds OI of ~24 lakhs shares.

Long l	Jnwinding	3
Name	Price (%)	OI(%)
DALBHARAT	-2.37%	-9.90%
CHAMBLFERT	-0.32%	-6.22%
NYKAA	-4.50%	-4.47%
IEX	-0.33%	-3.74%
PVRINOX	-1.21%	-3.72%

Source: NSE, Seediff, Bloomberg ICICI Direct Research

December 24, 2024

0

50800

50900

51000

51100

Intraday recommendation with historical price performance...

Research

) Dabur India Limited (CMP: 509.05)

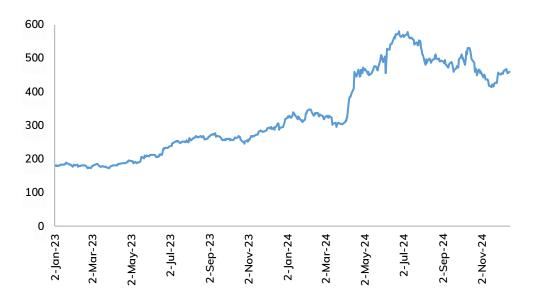
Buy DABIND Dec Fut at | 507.55-510.55

Target 1: 516.3	Target 2: 527.1
Stop Local E01.0	

Stop Loss: 501.9



ii) Exide Industries Limited (CMP: 416.95) Sell EXIIND Dec Fut at | 416.45-417.45 Target 1: 412 Target 2: 404.5 Stop Loss: 422



			Str	ategy Fol	low-up			
Date	Stock	View	Strategy	Reco	Target	SL	P&L	Comment
23-Dec-24	CIPLA	Buy	Long Fut	1507.3	1534.9	1479.6	-	Not initiated
23-Dec-24	BERPAI	Sell	Short Fut	446.6	439.8	453.4	8976	Target Achieved

Source: NSE, Seediff, Bloomberg ICICI Direct Research

December 24, 2024



Weekly future recommendations:

1) Buy IPCLAB (IPCA LABORATORIES LTD) JAN in the range of 1594-1602 Target 1670 and StopLoss 1559.9.

Rationale

IPCA Labs has shown resilience amid recent market weakness, closing at a three-week high. Notably, the stock has seen a continuous increase in open interest, indicating the buildup of long positions. Furthermore, a significant unwinding of positions by 1600 Call writers adds a positive trigger. We expect the stock to resume its upward momentum, supported by fresh long additions, and anticipate it moving towards the ₹1670 level in the coming sessions.

2) Sell ATUL (ATUL LIMITED) JAN in the range of 7180-7210 Target 6700 and StopLoss 7401.

<u>Rationale</u>

Atul has been under consistent selling pressure over the past few weeks, closing below its key support level of ₹7100. Additionally, since the beginning of the November series, a decline in open interest reflects long liquidation in the stock. Considering the broader trend, we expect this weakness to persist, potentially pushing the stock lower toward the ₹6700 level.

Strategy Follow up							
Underlying	View	Strategy	Reco	Target	Stoploss	Profit/Loss	Comment
Shree Cement	Bullish	Buy Futures	27650	29450	27499	12750	Profit Booked
Dr. Lal Pathlabs	Bearish	Sell Futures	3015	2800	3130.1	5250	Profit Booked

Source: Bloomberg, ICICI Direct Research

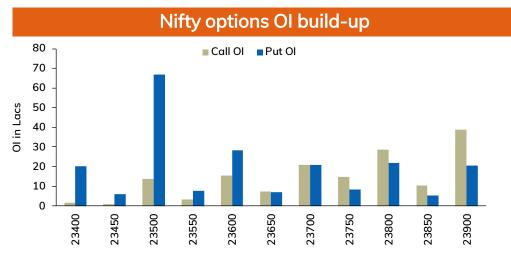
The recommendation was released on One click derivatives on

00. ock. Derivatives Weekly View

Nifty may face immediate resistance at 24000 ...



- Nifty experienced extreme selling pressure throughout the week and gave away most of the gains of last 4 weeks to close below 23600 levels losing nearly 4.8% in just 5 sessions. Even the broader markets came under pressure and both midcap and small cap indices lost nearly 3.5% each last week. The ongoing volatility is likely to remain higher next week as well considering the monthly settlement week. On the upsides, we expect Nifty to find pressure near 24000 levels during the monthly settlement.
- From the data front, open interest in Nifty futures increased throughout the week along with increasing short positions from FIIs suggesting fresh short build up along with cash based selling pressure. Considering truncated next week, short covering should be expected only if Nifty moves beyond 24000 levels once again.
- From the options front, due to continued directional move during the week, no major option writing is visible near ATM strikes and the Call base is visible at 24000 Call strike. While 23500 Put still hold meaningful open interest, we believe a move below these levels may extend further weakness.
- India VIX inched further higher and gave its highest closing of the series above 15 levels. Further up move in India VIX cannot be ruled out considering year end flows and monthly derivatives settlement

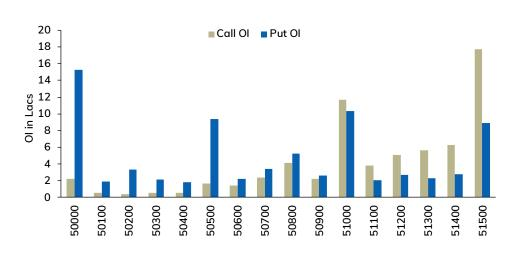


Source: Bloomberg, ICICI Direct Research December 24, 2024

Bank Nifty monthly expiry: Upside likely restricted to 52000...



- Banking index saw sudden changes in fortunes and lost more than 5% to give its lowest closing of the series. Across the board
 extreme selling pressure was observed as both PSU and private sector banks saw declines of nearly 5% each. Going ahead, we
 expect Bank Nifty to remain volatile and likely to witness selling pressure near 52000 levels in the coming sessions.
- From the options front, Bank Nifty is witnessing significant writing among Call strikes than the Puts. While the highest Call base is
 placed at 52000 Cal strike, but even ATM 51000 Call has witnessed fresh short buildup on Friday. Hence we believe that there
 could be limited upsides in Banking index in short term.
- Moreover, open interest in Bank Nifty has also increased sharply in last few sessions suggesting fresh short build up. Along with index, most of the private sector heavyweights saw extreme short additions ahead of monthly settlement. Hence, we expect the rollover week to remain volatile.
- Due to trading holiday on Wednesday, Bank Nifty monthly settlement will be on Tuesday. Thus, a major recovery seems unlikely and we don't see any recovery in Bank Nifty to extend beyond 51500 levels during the December settlement.



Bank Nifty weekly options OI build-up

December 24, 2024 Source: Bloomberg, ICICI Direct Research

Flls turned negative...



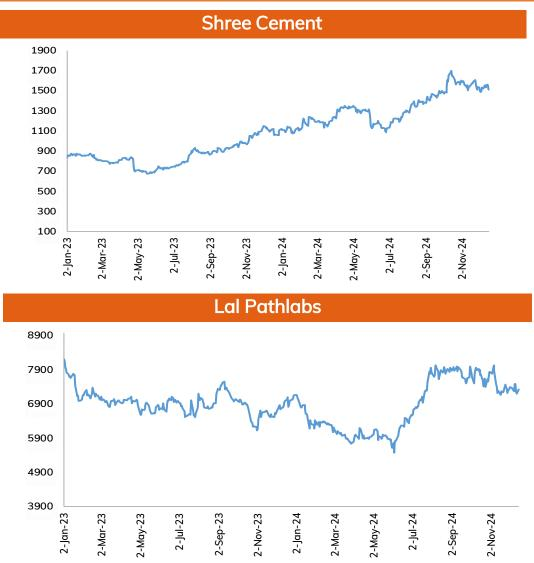
- Globally risk assets turned volatile and witnessed some profit booking as US fed signaled lower than expected rate cuts in 2025. Equities saw steep declines last week and they tested the lowest levels of more than a month as Dollar index moved beyond 108 levels once again. US bond yields surged and 10-year yields moving beyond 4.5% mark triggering volatility. Even bullions came under pressure witnessed profit booking. However, rest of the commodities especially metals remained largely range bound.
- Domestically, FIIs turned net sellers once again and sold nearly 8k crores last week. December month has been quite volatile even in terms of flows when after remaining net buyers in the first half, FIIs have turned net sellers once again. However, the net figure for the month remains positive with flows of nearly 16k crores. As we approach the year end, the net inflows into Indian equities is almost flat.
- In the F&O space, fresh short additions were seen during the last week once again and FIIs net shorts have increased to 1.5 lakh contracts from net shorts of 60k seen last week. Retail participants have increased their long bets once again to nearly 2.25 lakh contracts. Banking index saw significant short additions ahead of its monthly settlement. FIIs long exposure in stock futures declined significantly last week to 8.3 lakh contracts from 10 lakh contracts ahead of rollover activity
- Crude oil prices pared all its gains and lost almost 2% last week after the Fed projected a slower pace of monetary easing next year. For this week we expect prices to remain in a tight range with a tilt on the higher side on hopes of demand improvement after US avoids Govt. shutdown. But, demand concerns from China could restrict its upside. So for this, NYMEX crude oil is expected to move in the band of \$68 to \$72. Only above \$72 it could rise towards \$75.

	FII/DII buyi	ng in equi	ties (in ₹ cro	ore)	
		FII			DII
Date	Index Fut	Stock Fut	Index Opt	Cash	Cash
16-Dec-24	-911	-3608	-4991	56	-234
17-Dec-24	-1225	-6360	-29638	-5299	2706
18-Dec-24	-811	-942	-16190	-1981	4084
19-Dec-24	-1519	-2974	-78122	-2446	3943
20-Dec-24	-1538	-737	-6771	-3598	1374

December 24, 2024 Source: Bloomberg, ICICI Direct Research

Recommended Stocks: Historical price performance...





Source: NSE, Seediff, Bloomberg ICICI Direct Research

December 24, 2024

Derivatives Strategies: Open recommendations



Date	Scrip	Action	Recommendation
23-Dec-24	Ipca Laboratries	Buy	Positional Future : Buy IPCLAB (IPCA LABORATORIES LTD) JAN in the range of 1594-1602 Target 1670 and StopLoss 1559.9
23-Dec-24	Atul	Sell	Positional Future : Sell ATUL (ATUL LIMITED) JAN in the range of 7180-7210 Target 6700 and StopLoss 7401.

Back

Quant Picks: Open recommendations...



Date	Scrip	Action	Price	Target	Stop Loss	Last close	Return (%)	Time
------	-------	--------	-------	--------	-----------	------------	------------	------

Forthcoming Events...



Date & Time (IST)	Country	Data & Events			
Monday, December 23, 2024					
12:30 PM	UK	Final GDP q/q			
8:30 PM	US	CB Consumer Confidence			
Tuesday, December 24, 2024					
7:00 PM	US	Durable Goods Orders m/m			
8:30 PM	US	New Home Sales			
8:30 PM	US	Richmond Manufacturing Index			
Thursday, December 26, 2024					
7:00 PM	US	Unemployment Claims			
8:00 PM	US	Crude Oil Inventories			
Friday, December 27, 2024					
7:00 PM	US	Goods Trade Balance			
7:00 PM	US	Prelim Wholesale Inventories m/m			



Pankaj Pandey Head – Research pankaj.pandey@icicisecurities.com

ICICI Direct Research Desk, ICICI Securities Limited, Third Floor, Brillanto House, Road No 13, MIDC, Andheri (East) Mumbai – 400 093 research@icicidirect.com



Source: Bloomberg, ICICI Direct Research

December 24, 2024

Disclaimer



I/We, , Jay Thakkar MBA (Finance), CMT, Raj Deepak Singh BE, MBA (Finance), Dipesh Dedhia BCOM, MBA (Finance), Siddhesh Jain, BFM, MBA (Finance) Research Analysts, authors and the names subscribed to this report, hereby certify that all of the views expressed in this research report accurately reflect our views about the subject issuer(s) or securities. We also certify that no part of our compensation was, is, or will be directly or indirectly related to the specific recommendation(s) or view(s) in this report. It is also confirmed that above mentioned Analysts of this report have not received any compensation from the companies mentioned in the report in the preceding twelve months and do not serve as an officer, director or employee of the companies mentioned in the report.

Terms & conditions and other disclosures:

ICICI Securities Limited (ICICI Securities) is a full-service, integrated investment banking and is, inter alia, engaged in the business of stock brokering and distribution of financial products.

ICICI Securities is Sebi registered stock broker, merchant banker, investment adviser, portfolio manager and Research Analyst. ICICI Securities is registered with Insurance Regulatory Development Authority of India Limited (IRDAI) as a composite corporate agent and with PFRDA as a Point of Presence. ICICI Securities Limited Research Analyst SEBI Registration Number – INH00000990. ICICI Securities Limited SEBI Registration is INZ000183631 for stock broker. Registered Office Address: ICICI Venture House, Appasaheb Marathe Marg, Prabhadevi, Mumbai - 400 025. CIN: L67120MH1995PLC086241, Tel: (91 22) 6807 7100. ICICI Securities is a subsidiary of ICICI Bank which is India's largest private sector bank and has its various subsidiaries engaged in businesses of housing finance, asset management, life insurance, general insurance, venture capital fund management, etc. ("associates"), the details in respect of which are available on www.icicibank.com.

Investments in securities market are subject to market risks. Read all the related documents carefully before investing.

Registration granted by Sebi and certification from NISM in no way guarantee performance of the intermediary or provide any assurance of returns to investors. None of the research recommendations promise or guarantee any assured, minimum or risk-free return to the investors.

Name of the Compliance officer (Research Analyst): Mr. Atul Agrawal Contact number: 022-40701000 E-mail Address: complianceofficer@icicisecurities.com

For any queries or grievances: Mr. Bhavesh Soni Email address: headservicequality@icicidirect.com Contact Number: 18601231122

ICICI Securities is one of the leading merchant bankers/ underwriters of securities and participate in virtually all securities trading markets in India. We and our associates might have investment banking and other business relationship with a significant percentage of companies covered by our Investment Research Department. ICICI Securities and its analysts, persons reporting to analysts and their relatives are generally prohibited from maintaining a financial interest in the securities or derivatives of any companies that the analysts cover.

Recommendation in reports based on technical and derivative analysis centre on studying charts of a stock's price movement, outstanding positions, trading volume etc as opposed to focusing on a company's fundamentals and, as such, may not match with the recommendation in fundamental reports. Investors may visit icicidirect.com to view the Fundamental and Technical Research Reports.

Our proprietary trading and investment businesses may make investment decisions that are inconsistent with the recommendations expressed herein.

The information and opinions in this report have been prepared by ICICI Securities and are subject to change without any notice. The report and information contained herein is strictly confidential and meant solely for the selected recipient and may not be altered in any way, transmitted to, copied or distributed, in part or in whole, to any other person or to the media or reproduced in any form, without prior written consent of ICICI Securities. While we would endeavour to update the information herein on a reasonable basis, ICICI Securities is under no obligation to update or keep the information current. Also, there may be regulatory, compliance or other reasons that may prevent ICICI Securities from doing so. Non-rated securities indicate that rating on a particular securities not and/or ICICI Securities where ICICI Securities from doing so. Non-rated supersion is in compliance with applicable regulations and/or ICICI Securities, in circumstances where ICICI Securities from doisy capacity to this company, or netration does not a particular securities.

This report is based on information obtained from public sources and sources believed to be reliable, but no independent verification has been made nor is its accuracy or completeness guaranteed. This report and information herein is solely for informational purpose and shall not be used or considered as an offer document or solicitation of offer to buy or sell or subscribe for securities or other financial instruments. Though disseminated to all the customers simultaneously, not all customers may receive this report at the same time. ICICI Securities will not treat recipients as customers by virtue of their receiving this report constitutes investment, legal, accounting and tax advice or a representation that any investment objectives, financial positions expressed in this report may not be suitable for all investors, who must make their own investment decisions, based on their own investment objectives of independent judgment by any recipient. The recipient should independently evaluate the investment risks. The value and return on investment may vary because of changes in interest rates, foreign exchange rates or any other reason. ICICI Securities accepts no liabilities whatsoever for any loss or damage of any kind arising out of the use of this report. Past performance is not necessarily a guide to future performance. Investors are advised to see Risk Disclosure Document to understand the risks associated before investing in the securities markets. Actual results may differ materially from those set forth in projections. Forward-looking statements are not predictions and may be subject to change without notice.

ICICI Securities or its associates might have managed or co-managed public offering of securities for the subject company or might have been mandated by the subject company for any other assignment in the past twelve months.

ICICI Securities or its associates might have received any compensation from the companies mentioned in the report during the period preceding twelve months from the date of this report for services in respect of managing or co-managing public offerings, corporate finance, investment banking or merchant banking, brokerage services or other advisory service in a merger or specific transaction.

ICICI Securities or its associates might have received any compensation for products or services other than investment banking or merchant banking or brokerage services from the companies mentioned in the report in the past twelve months.

ICICI Securities encourages independence in research report preparation and strives to minimize conflict in preparation of research report. ICICI Securities or its associates or its analysts did not receive any compensation or other benefits from the companies mentioned in the report or third party in connection with preparation of the research report. Accordingly, neither ICICI Securities nor Research Analysts and their relatives have any material conflict of interest at the time of publication of this report.

Compensation of our Research Analysts is not based on any specific merchant banking, investment banking or brokerage service transactions.

ICICI Securities or its subsidiaries collectively or Research Analysts or their relatives do not own 1% or more of the equity securities of the Company mentioned in the report as of the last day of the month preceding the publication of the research report. ICICI Securities Ltd. | Retail Equity Research

Disclaimer



Since associates of ICICI Securities and ICICI Securities as an entity are engaged in various financial service businesses, they might have financial interests or actual/ beneficial ownership of one percent or more or other material conflict of interest in various companies including the subject company/companies mentioned in this report.

ICICI Securities may have issued other reports that are inconsistent with and reach different conclusion from the information presented in this report.

Neither the Research Analysts nor ICICI Securities have been engaged in market making activity for the companies mentioned in the report.

We submit that no material disciplinary action has been taken on ICICI Securities by any Regulatory Authority impacting Equity Research Analysis activities.

This report is not directed or intended for distribution to, or use by, any person or entity who is a citizen or resident of or located in any locality, state, country or other jurisdiction, where such distribution, publication, availability or use would be contrary to law, regulation or which would subject ICICI Securities and affiliates to any registration or licensing requirement within such jurisdiction. The securities described herein may or may not be eligible for sale in all jurisdictions or to certain category of investors. Persons in whose possession this document may come are required to inform themselves of and to observe such restriction.